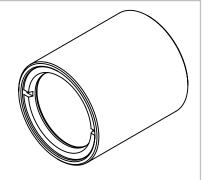
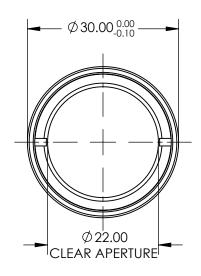
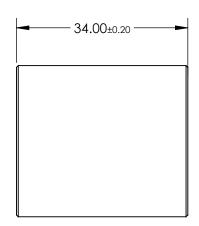
NOTES:

- 1. ELEMENT A: 45805
- 2. ELEMENT B: 45806







FOR INFORMATION ONLY:
DO NOT MANUFACTURE
PARTS TO THIS DRAWING

SPECIFICATIONS SUBJECT TO CHANGE WITHOUT NOTICE DIMENSIONS ARE FOR REFERENCE ONLY



THIRD ANGLE PROJECTION	HIRD ANGLE ROJECTION		1:1.33 WITH 75mm AND 100mm EFL ACHROMATS, NIR ACHROMATIC PAIR	
ALL DIMS IN	mm	DWG NO	47301	SHEET 1 OF 1