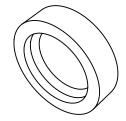
NOTES:

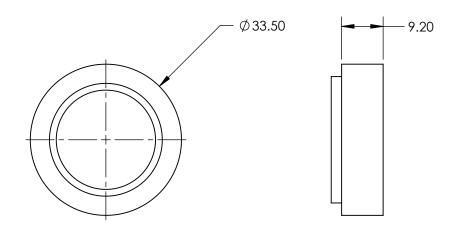
- SUBSTRATE
- 2. SURFACE S2 TO BE PARALLEL WITH SURFACE S1 TO WITHIN 5 arcsec

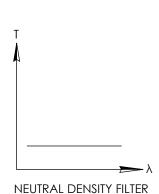
FOR INFORMATION ONLY:
DO NOT MANUFACTURE
PARTS TO THIS DRAWING



- 4. POWER, IRREGULARITY, AND SURFACE QUALITY SPECIFICATIONS APPLY ACROSS CLEAR APERTURE
- 5. ROHS COMPLIANT







SPECIFICATIONS SUBJECT TO CHANGE WITHOUT NOTICE DIMENSIONS ARE FOR REFERENCE ONLY

			_			Edmund Ontid	C®
	\$1	\$2				Edmund Option	JO
SHAPE	PLANO	PLANO	THIRD ANGLE PROJECTION		TITLE	M30.5 x 0.5, OD 2.5, 400 - 700nm ABSORPTIVE	
CLEAR APERTURE	22	22					
COATING APERTURE	UNCOATED	UNCOATED		1			CHEET
BEVEL	PROTECTIVE AS NEEDED	PROTECTIVE AS NEEDED	ALL DIMS IN	mm	DWG NO	66727	SHEET 1 OF 1