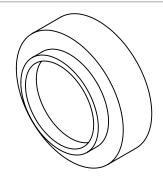
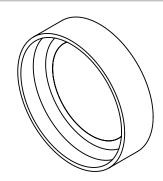
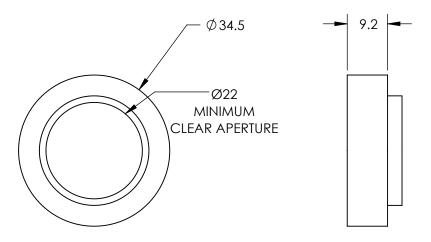
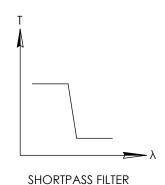
FOR INFORMATION ONLY: DO NOT MANUFACTURE PARTS TO THIS DRAWING









SPECIFICATIONS SUBJECT TO CHANGE WITHOUT NOTICE DIMENSIONS ARE FOR REFERENCE ONLY

REV. A	VALUE
CUT-OFF WAVELENGTH	500±2nm
TRANSMISSION WAVELENGTH	250 - 480nm
REJECTION WAVELENGTH	520 - 610nm
TRANSMISSION	>85
SURFACE QUALITY	40-20
COATING TYPE	TRADITIONAL COATED

			Edmund Optics®			
	THIRD ANGLE PROJECTION	\$	TITLE	M30.5 x 0.5, 500nm MOUNTED SHORTF FILTER	'ASS	
_	ALL DIMS IN	mm	DWG NO	66656	SHEET 1 OF 1	