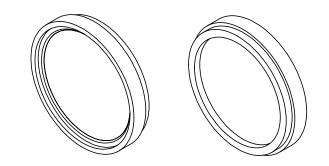
NOTES:

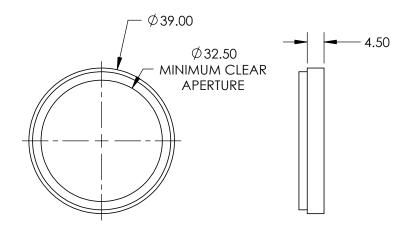
- 1. SUBSTRATE
- 2. SURFACE S2 TO BE PARALLEL WITH SURFACE S1 TO WITHIN 5 arcsec

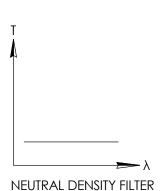


4. POWER, IRREGULARITY, AND SURFACE QUALITY SPECIFICATIONS APPLY ACROSS CLEAR APERTURE

FOR INFORMATION ONLY: DO NOT MANUFACTURE PARTS TO THIS DRAWING







SPECIFICATIONS SUBJECT TO CHANGE WITHOUT NOTICE DIMENSIONS ARE FOR REFERENCE ONLY

		\$1	\$2	
	SHAPE	PLANO	PLANO	
	SURFACE QUALITY	80-50	80-50	
	CLEAR APERTURE	Ø36.5	Ø36.5	
	BEVEL	PROTECTIVE AS NEEDED	PROTECTIVE AS NEEDED	

	G	Edmund Optics®
THIRD ANGLE PROJECTION	TITLE	OD 0.6, M40.5 X 0.50 MOUNTED ABSORPTIVE ND FILTER

ALL DIMS IN mm DWG NO 54732 SHEET 1 OF 1