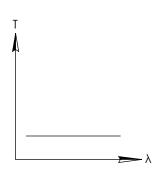
## NOTES:

- SUBSTRATE
- 2. SURFACE S2 TO BE PARALLEL WITH SURFACE S1 TO WITHIN 5 arcsec
- 3. COATING (APPLY ACROSS COATING APERTURE) OPTICAL DENSITY = 1.5± 10% FROM 250 - 700 S1: PROPRITARY N.D.

S2: NONE

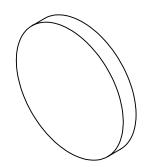
## 4. FINE GRIND SURFACE

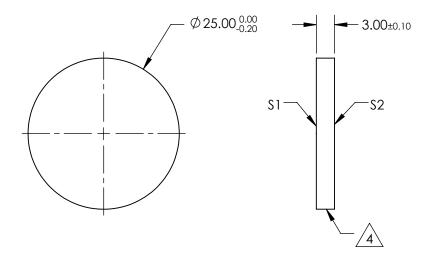
- 5. POWER, IRREGULARITY, AND SURFACE QUALITY SPECIFICATIONS APPLY ACROSS CLEAR APERTURE
- 6. TRANSMITTED WAVEFRONT DISTORTION P-V @ 632.8nm:  $\leq \lambda/4$
- 7. ROHS COMPLIANT



## **UV-VIS NEUTRAL DENSITY FILTER**







SPECIFICATIONS SUBJECT TO CHANGE WITHOUT NOTICE DIMENSIONS ARE FOR REFERENCE ONLY

	\$1	S2		
SHAPE	PLANO	PLANO		
SURFACE QUALITY	40-20	40-20		
CLEAR APERTURE	Ø20	Ø20		
COATING APERTURE	Ø20	Ø20		
BEVEL	PROTECTIVE AS NEEDED	PROTECTIVE AS NEEDED		

				Edmund Optic	C®
					.J
	THIRD ANGLE PROJECTION		TITLE	OD 1.5, Ø25mm, UV-VIS ND FILTER	
D	ALL DIMS IN	mm	DWG NO	47209	SHEET 1 OF 1